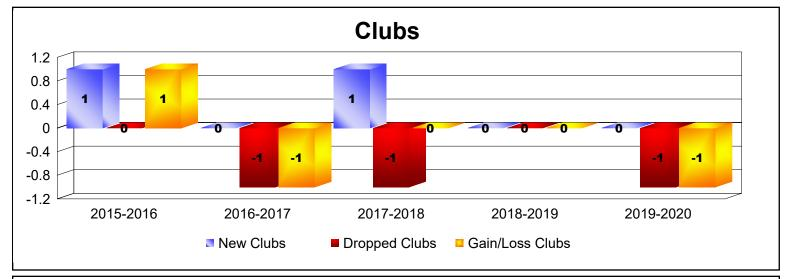
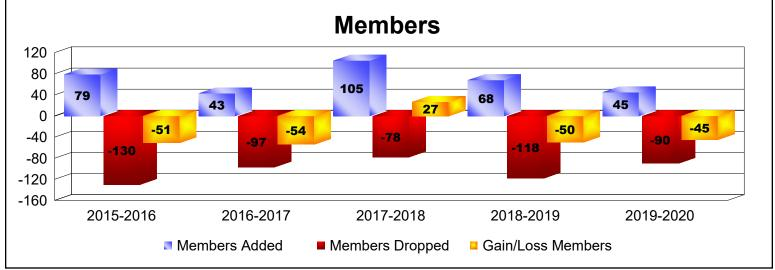
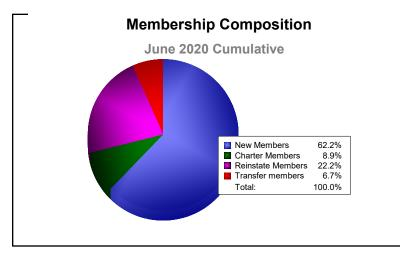
District 8 I

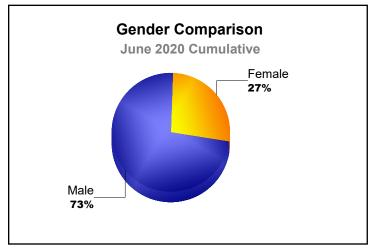
As of June 2020 Cumulative

Year	New Clubs	Dropped Clubs	Gain/ Loss Clubs	New Members	Charter Members	Reinstate Members	Transfer Members	Total Member Added	Total Members Dropped	Gain/ Loss Members
2015-2016	1	0	1	52	24	3	0	79	-130	-51
2016-2017	0	-1	-1	40	0	2	1	43	-97	-54
2017-2018	1	-1	0	40	60	1	4	105	-78	27
2018-2019	0	0	0	47	21	0	0	68	-118	-50
2019-2020	0	-1	-1	28	4	10	3	45	-90	-45
Average	0	-1	0	41	22	3	2	68	-103	-35









MBR0065 Page 1 of 1 7/7/2020 3:49:03AM